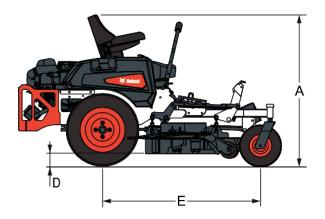


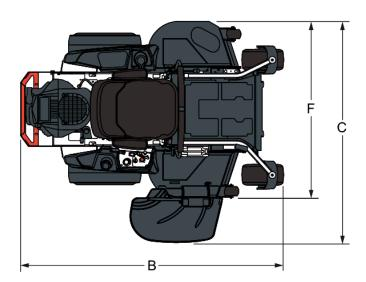
ZT3000

Mowers
Specifications

ZT3000 - 48"

Dimensions





(B)	Overal	ll Length
-----	--------	-----------

(C) Overall Width (Chute Up)

(C) Overall Width (Chute Down)

(D) Cutting Height

(E) Wheelbase

(F) Cutting Width

(G) Blade Length

1930.0 mm 1241.0 mm 1575.0 mm 38 - 124 mm 1220.0 mm 1220.0 mm 413.0 mm



ZT3000 Mowers Specifications

ZT3000 - 48"

Engine	
Model Engine power Displacement Fuel Capacity Air Filter	Kaw FR651V 14.9 kW 726 cm ³ 14.30 L Dual Element
Electrical	
Charging System Clutch	15 A 556 N
Deck	
Mower Deck Width Adjustable Anti-Scalp Rollers Cutting Height Blade Tip Speed Discharge Chute	TufDeck Pro Cutting System 1219.0 mm 3.0 38.0-124.0 mm 14483 fpm @ 3550 Engine rpm Flexible Molded Polymer
Frame	
Front and Rear Machine Length Machine Weight Transmission	1.5- x 2.5-inch Steel Tubing; Welded Steel Reinforced Frame 1930.0 mm 343 kg
Type Pump Displacement Oil Capacity Forward Speed Reverse Speed	HG ZT-3100 Hydrostatic Transaxles 10 cm³ 4.00 L 12.8 km/h 5.6 km/h
Wheels	
Drive Wheel Size Front Caster Wheel Size Caster Arm Attachment	22 x 11-10 13 x 6.5-6 Welded to Frame
Seat	
Description Fore-Aft Adjustment	High-Back, EVC and Spring Suspension Seat Seat Slide Lever

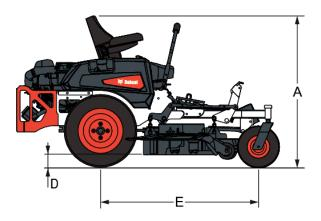


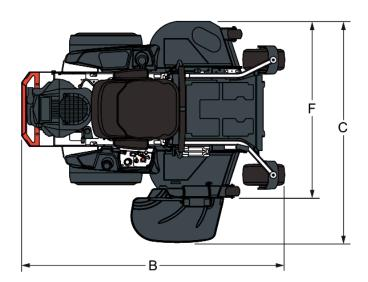
ZT3000

Mowers
Specifications

ZT3000 - 52"

Dimensions





(B) Overa	II Length
-----------	-----------

(C) Overall Width (Chute Up)

(C) Overall Width (Chute Down)

(D) Cutting Height

(E) Wheelbase

(F) Cutting Width

(G) Blade Length

1930.0 mm 1241.0 mm 1734.0 mm 38 - 124 1220.0 mm

> 1321.0 mm 457.0 mm



ZT3000 | Mowers Specifications

ZT3000 - 52"

Engine	
Model Engine power Displacement Fuel Capacity Air Filter	Kaw FT730V 17.8 kW 726 cm³ 14.30 L Dual Element
Electrical	
Charging System Clutch	15 A 556 N
Deck	
Mower Deck Width Adjustable Anti-Scalp Rollers Cutting Height Blade Tip Speed Discharge Chute	TufDeck Pro Cutting System 1320.0 mm 3.0 38.0-124.0 mm 16043 fpm @ 3550 Engine rpm Flexible Molded Polymer
Frame	
Front and Rear Machine Length Machine Weight Transmission	1.5- x 2.5-inch Steel Tubing; Welded Steel Reinforced Frame 1930.0 mm 351 kg
Type Pump Displacement Oil Capacity Forward Speed Reverse Speed	HG ZT-3100 Hydrostatic Transaxles 10 cm³ 4.00 L 12.8 km/h 5.6 km/h
Wheels	
Drive Wheel Size Front Caster Wheel Size Caster Arm Attachment	22 x 11-10 13 x 6.5-6 Welded to Frame
Seat	
Description Fore-Aft Adjustment	High-Back, EVC and Spring Suspension Seat Seat Slide Lever





ZT3000

Mowers
Specifications

ZT3000 - 61"

Dimensions





(B)	Overal	ll Length
-----	--------	-----------

(C) Overall Width (Chute Up)

(C) Overall Width (Chute Down)

(D) Cutting Height

(E) Wheelbase

(F) Cutting Width

(G) Blade Length

1930.0 mm 1600.0 mm 1949.0 mm 38 - 124 mm 1220.0 mm 1550.0 mm 533.0 mm



ZT3000 | Mowers Specifications

ZT3000 - 61"

Engine	
Model Engine power Displacement Fuel Capacity Air Filter	Kaw FT730V 17.8 kW 726 cm³ 14.30 L Dual Element
Electrical	
Charging System Clutch	15 A 556 N
Deck	
Mower Deck Width Adjustable Anti-Scalp Rollers Cutting Height Blade Tip Speed Discharge Chute	TufDeck Pro Cutting System 1549.0 mm 7.0 38.0-124.0 mm 16816 fpm @ 3550 Engine rpm Flexible Molded Polymer
Frame	
Front and Rear Machine Length Machine Weight Transmission	1.5- x 2.5-inch Steel Tubing; Welded Steel Reinforced Frame 1930.0 mm 370 kg
Type Pump Displacement Oil Capacity Forward Speed Reverse Speed	HG ZT-3100 Hydrostatic Transaxles 10 cm³ 4.00 L 12.8 km/h 5.6 km/h
Wheels	
Drive Wheel Size Front Caster Wheel Size Caster Arm Attachment Seat	22 x 11-10 13 x 6.5-6 Welded to Frame
Description	High-Back, EVC and Spring Suspension Seat