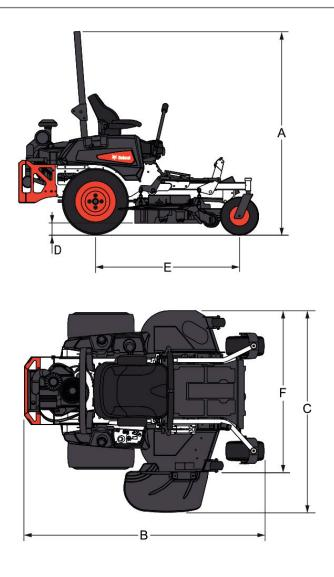


Mowers Specifications

ZT3500 - 48"

Dimensions



- (A) Height (ROP's Up)
- (A) Height (ROP's Down)
- (B) Overall Length
- (C) Overall Width (Chute Up)
- (C) Overall Width (Chute Down)
- (D) Cutting Height
- (E) Wheelbase
- (F) Cutting Width
- (G) Blade Length

1733.0 mm 1190.0 mm 1930.0 mm 1241.0 mm 1575.0 mm 38 - 124 mm 1220.0 mm 1220.0 mm 413.0 mm



Mowers Specifications

ZT3500 - 48"

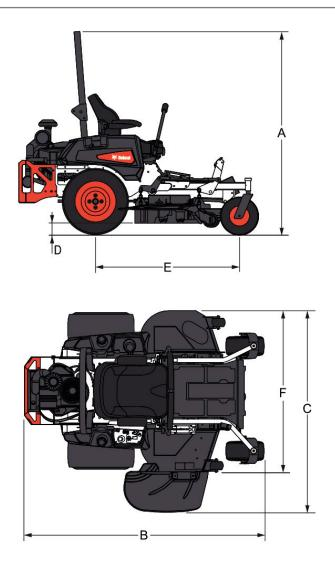
Engine	
Model	Kaw FT730V
Engine power	17.9 kW
Displacement	726 cm³
Fuel Capacity	29.50 L
Air Filter	Dual-Stage Canister
Electrical	
Charging System	15 A
Clutch	556 N
Deck	
Mower Deck	TufDeck Pro Cutting System
Width	1219.0 mm
Adjustable Anti-Scalp Rollers	3.0
Cutting Height	38.0-124.0 mm
Blade Tip Speed	14483 fpm @ 3550 Engine rpm
Discharge Chute	Flexible Molded Polymer
Frame	
Front and Rear	1.5- x 2.5-inch Steel Tubing; Welded Steel Reinforced
Machine Length	Frame
Machine Weight	1930.0 mm
Transmission	350 kg
Type Pump Displacement Oil Capacity Forward Speed Reverse Speed Wheels	HG ZT-3400 Hydrostatic Transaxles 12 cm³ 4.00 L 16.0 km/h 5.6 km/h
Drive Wheel Size	23 x 10.5-12
Front Caster Wheel Size	13 x 6.5-6
Caster Arm Attachment	Welded to Frame
Seat	
Description	High Back, Full Mechanical Suspension Seat
Fore-Aft Adjustment	Seat Slide Lever



Mowers Specifications

ZT3500 – 52"

Dimensions



- (A) Height (ROP's Up)
- (A) Height (ROP's Down)
- (B) Overall Length
- (C) Overall Width (Chute Up)
- (C) Overall Width (Chute Down)
- (D) Cutting Height
- (E) Wheelbase
- (F) Cutting Width
- (G) Blade Length

1733.0 mm 1190.0 mm 1930.0 mm 1381.0 mm 1734.0 mm 38 - 124 mm 1220.0 mm 1321.0 mm 457.0 mm



Mowers Specifications

ZT3500 – 52"

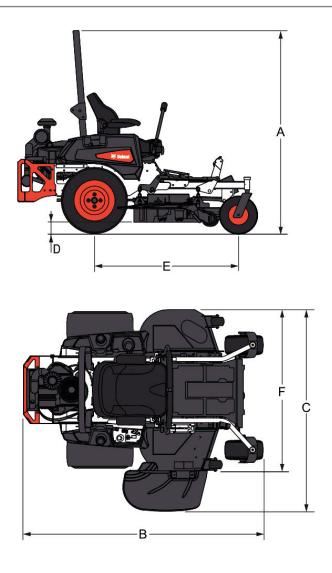
Engine		
Model	Kaw FT730V	
Engine power	17.9 kW	
Displacement	726 cm³	
Fuel Capacity	29.50 L	
Air Filter	Dual-Stage Canister	
Electrical		
Charging System	15 A	
Clutch	556 N	
Deck		
Mower Deck	TufDeck Pro Cutting System	
Width	1320.0 mm	
Adjustable Anti-Scalp Rollers	3.0	
Cutting Height	38.0-124.0 mm	
Blade Tip Speed	16043 fpm @ 3550 Engine rpm	
Discharge Chute	Flexible Molded Polymer	
Frame		
Front and Rear	1.5- x 2.5-inch Steel Tubing; Welded Steel Reinforced	
Machine Length	Frame	
Machine Weight	1930.0 mm	
Transmission	357 kg	
Type	HG ZT-3400 Hydrostatic Transaxles	
Pump Displacement	12 cm³	
Oil Capacity	4.00 L	
Forward Speed	16.0 km/h	
Reverse Speed	5.6 km/h	
Wheels		
Drive Wheel Size	23 x 10.5-12	
Front Caster Wheel Size	13 x 6.5-6	
Caster Arm Attachment	Welded to Frame	
Seat		
Description	High-Back, EVC and Spring Suspension Seat	
Fore-Aft Adjustment	Seat Slide Lever	



Mowers Specifications

ZT3500 - 61"

Dimensions



- (A) Height (ROP's Up)
- (A) Height (ROP's Down)
- (B) Overall Length
- (C) Overall Width (Chute Up)
- (C) Overall Width (Chute Down)
- (D) Cutting Height
- (E) Wheelbase
- (F) Cutting Width
- (G) Blade Length

1733.0 mm 1190.0 mm 1930.0 mm 1600.0 mm 1949.0 mm 38 - 124 mm 1220.0 mm 1550.0 mm 533.0 mm



Mowers Specifications

ZT3500 - 61"

Engine		
Model	Kaw FT730V	
Engine power	17.9 kW	
Displacement	726 cm³	
Fuel Capacity	29.50 L	
Air Filter	Dual-Stage Canister	
Electrical		
Charging System	15 A	
Clutch	556 N	
Deck		
Mower Deck	TufDeck Pro Cutting System	
Width	1549.0 mm	
Adjustable Anti-Scalp Rollers	7.0	
Cutting Height	38.0-124.0 mm	
Blade Tip Speed	16816 fpm @ 3550 Engine rpm	
Discharge Chute	Flexible Molded Polymer	
Frame		
Front and Rear	1.5- x 2.5-inch Steel Tubing; Welded Steel Reinforced	
Machine Length	Frame	
Machine Weight	2006.0 mm	
Transmission	377 kg	
Type Pump Displacement Oil Capacity Forward Speed Reverse Speed Wheels	HG ZT-3400 Hydrostatic Transaxles 12 cm³ 4.00 L 16.0 km/h 5.6 km/h	
Drive Wheel Size	23 x 10.5-12	
Front Caster Wheel Size	13 x 6.5-6	
Caster Arm Attachment	Welded to Frame	
Seat		
Description	High Back, Full Mechanical Suspension Seat	
Fore-Aft Adjustment	Seat Slide Lever	