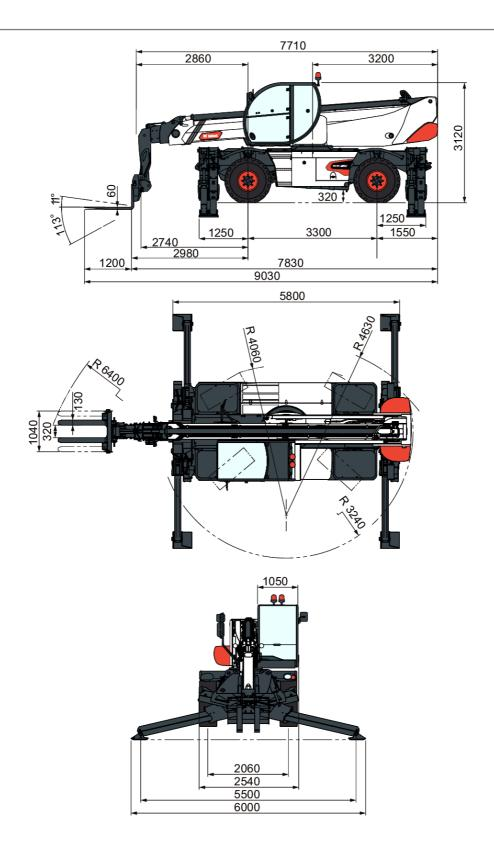


Telescopics
Specifications

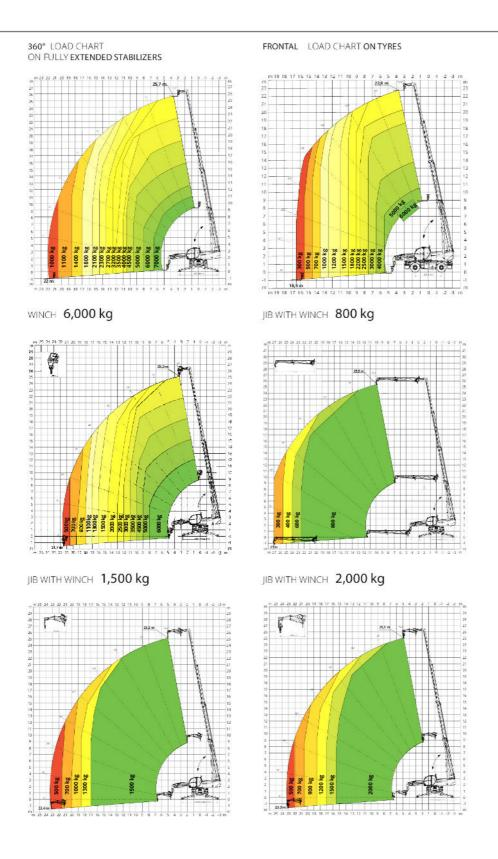
Dimensions





Telescopics
Specifications

Load Charts

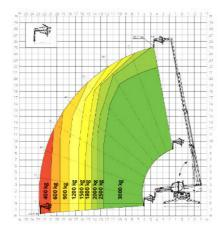




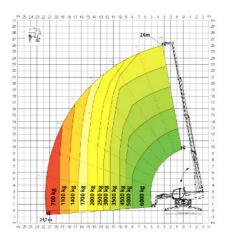
Telescopics
Specifications

Load Charts

JIB WITH WINCH 3,000 kg



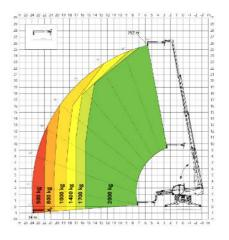
ноок 6,000 kg



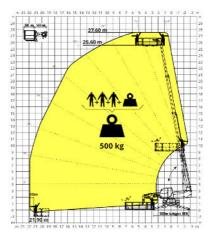
ROTATING EXTENDABLE BASKET 1,000 kg



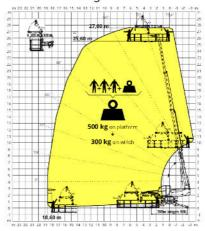
лв 2,000 kg



ROTATING EXTENDABLE BASKET 500 kg



BASKET 6.5 m 500 kg WITH WINCH 300 kg





Telescopics Specifications

Performance

Rated capacity 7,000 kg @ 600 mm Load Center

Max. lifting height (stabilisers fully extended) 26 m Capacity at max. height (stabilisers fully extended) 3200 kg Max. reach (stabilisers fully extended) 22 m Capacity at max. reach (stabilisers fully extended) 1000 kg Frame levelling +/- 8°

Max. speed 40.0 km/h **Turret Rotation** 360° (Continous)

Stabilisers

Type Telescopic scissors

Stabilization system Ground pressure detection. Automatic levelling. Lifting capacity adjusted in proportion to stabiliser extension

5.80 x 6.0 m Stabilization area (stabilisers fully extended)

Weights

Weight (unladen) 20700 kg Front axle weight unladen (boom retracted and lowered) 8700 kg

Rear axle weight unladen (boom retracted and lowered) 12000 kg

Engine

Make / Model Volvo TAD 582 VE

Stage V Compliancy Fuel Diesel

Cooling liquid - Intercooler

Rated power (ISO 14396) 160 kW (218 hp) @ 2,300 rpm Maximum torque 925 Nm @ 1,380 rpm

Number of cylinders 4.0

Displacement 5.13 L

Hydraulic System

Load Sensing pump Pump type 160.00 L/min Pump capacity

Output at the auxiliary line 65.00 L/min Relief valve pressure setting 350.00 bar

Control valve (boom and turret) Electro-proportional with flow sharing

Drive System

Transmission Hydrostatic with electronic regulation / 4 wheel drive Main drive

Electronically controlled variable displacement pump. Variable displacement motor. 2-speed gear box



Telescopics
Specifications

| Traction | |
|---|---|
| Standard tyres Max. speed at Low range (turtle) Max. speed at High range (rabbit) Towing force Gradeability | 445/65 R22,5 11.0 km/h 40.0 km/h 95.00 kN 46.00 % |
| Axles and brakes | |
| Axle type Rear axle Front axle Service brake Parking brake Emergency brake Steering | Oil-immersed axles with planetary gears Oscillating and steering with hydraulic locking Oscillating and steering with levelling +/-8° Hydraulically operated wet multi-disk brakes on each axle Hydraulic with negative action Passive brake with automatic actuation |
| Steering modes External turning radius (with forks) | 3 steering modes with semi-automatic wheel realignment. 2 wheel steering / 4 wheel steering / Crab-steer 4 m |
| Fluid Capacities | |
| Fuel tank Adblue Hydraulic reservoir Engine oil Cooling system | 270.00 L 40.00 L 195.00 L 16.00 L 40.00 L |
| Environmental | |
| Operator noise level (LpA) (En 12053) Level of acoustic power (LWA) Whole body vibration (ISO 2631-1): Hand-arm vibration (ISO 5349-1) | 73 dB(A) 108 dB(A) 0.62 ms ⁻² 0.52 ms ⁻² |
| Standards | |
| Standard compliance | EN 1459-2: slewing variable-reach trucks. EN 13000: hydraulic cranes. EN 280: mobile elevating work platforms. FOPS/ROPS cabin. EU 2016/1628: engine emissions |
| Standard Features | |

Standard Features



Telescopics
Specifications

- · Frame and Telescopic boom:
 - Quick fit carriage with manual attachment lock
 - Pallet Fork Frame Floating, 1,3m wide, Forks included
 - Auxiliary hydraulic line on boom head and return line to hydraulic tank
 - Automatic RFID tools recognition system
 - Man platform ready and electric emercency pump
 - Winch ready
 - Heavy duty axles with epicyclic reduction gears, oil immerse brakes
 - Rear axles oscillating and steering with hydraulic locking
 - Towing hook
 - Frame leveling +/-8°
 - Complete road lights (front & rear)
 - Right and left side mirrors
- · Cabin and main functions:
 - Cabin with full glass window door
 - Full tinted glass
 - Pressurized Cab, 100% air filtration
 - ROPS/FOPS operator cabin
 - Automatic parking brake
 - Roof window wiper
 - Front wipers with washer
 - · Rotating beacon
 - Adjustable steering column
 - Heating, demisting and ventilation
 - Air conditioning (HVAC)
 - Back-up alarm
 - Bluetooth radio, microphone & loudspeakers
 - Mechanical Suspension Seat
 - 10" touch screen
 - Jog shuttle
 - Two multifunctional joysticks with proportional controls and forward/reverse drive
 - · Load moment control system with dynamic load chart on touchscreen display
 - Auto idle
 - Autoleveling system on stabilisers
 - 3 steering modes (2WS /4WS / CRAB) with semi-automatic wheel realignment
 - · Rear axle lock indicator
 - Front and rear wheels alignment indicator
 - 24V Electric socket
 - CAN Bus technology with auto-diagnostic system
- Drive/Engine/Hydraulic:
 - Electro proportional main valve with flow sharing
 - High precision slewing drive
 - Hydrostatic transmission with electronically controlled variable displacement pump Variable displacement motor
 2-speed gear box (turtle/rabbit)
 - 40 km/h max drive speed
 - Standard tyres set of 4 x 445/65 R22,5"
 - Turbo-charged engine Volvo TAD 582 VE Stage V 218hp / 925Nm
 - Battery Disconnection (inside engine compartment)

 - 2 year warranty or 2000 hours (refer to the Bobcat standard warranty policy for terms and conditions)
 - Telemetry system