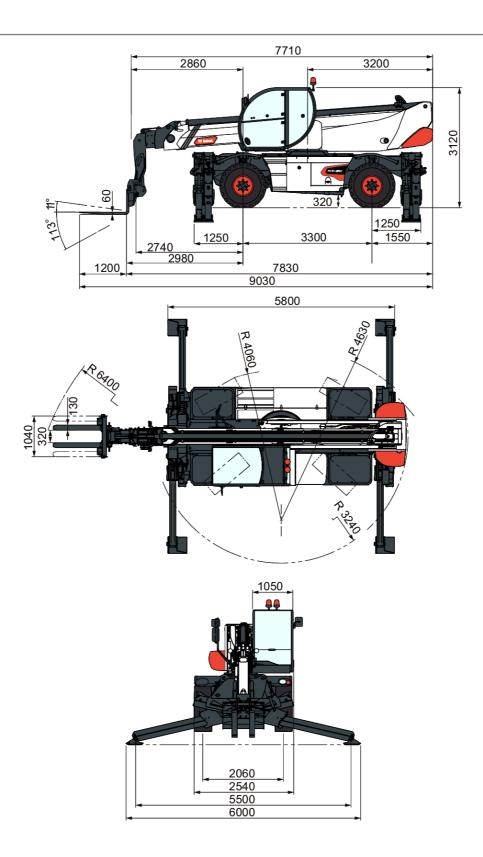


Telescopics Specifications

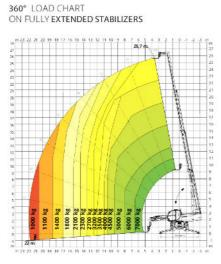
Dimensions



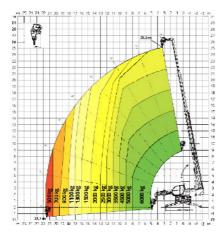


Telescopics Specifications

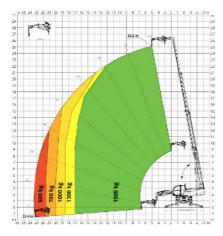
Load Charts



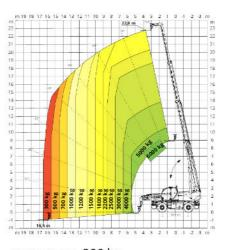
WINCH 6,000 kg



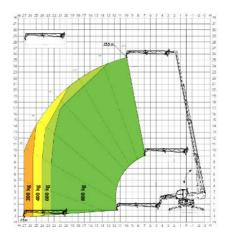
JIB WITH WINCH 1,500 kg



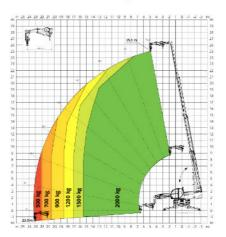
FRONTAL LOAD CHART ON TYRES



JIB WITH WINCH 800 kg



JIB WITH WINCH 2,000 kg



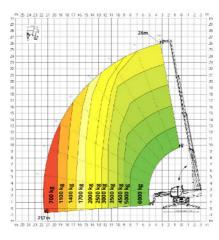


Telescopics Specifications

Load Charts

JIB WITH WINCH 3,000 kg

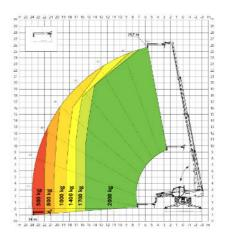
ноок 6,000 kg



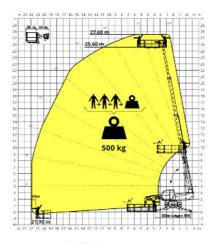
ROTATING EXTENDABLE BASKET 1,000 kg



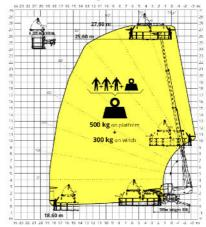
JIB 2,000 kg



ROTATING EXTENDABLE BASKET 500 kg



BASKET 6.5 m 500 kg WITH WINCH 300 kg





Telescopics Specifications

Performance

Rated capacity Max. lifting height (stabilisers fully extended) Capacity at max. height (stabilisers fully extended) Max. reach (stabilisers fully extended) Capacity at max. reach (stabilisers fully extended) Frame levelling Max. speed Turret Rotation	8,000 kg @ 600 mm Load Center 35 m 3200 kg 27 m 1000 kg +/- 8° 40.0 km/h 360° (Continous)
Stabilisers	
Type Stabilization system	Scissor stabilisers with single telescopic extension Ground pressure detection. Automatic levelling. Lifting capacity adjusted in proportion to stabiliser extension
Stabilization area (stabilisers fully extended)	5.80 x 6.0 m
Weights	
Weight (unladen) Front axle weight unladen (boom retracted and lowered) Rear axle weight unladen (boom retracted and lowered)	24000 kg 8700 kg 12000 kg
Engine	
Make / Model Compliancy Fuel Cooling Rated power (ISO 14396) Maximum torque Number of cylinders Displacement	Volvo TAD 583 VE Stage V Diesel liquid - Intercooler 175 kW (238 hp) @ 2,300 rpm 975 Nm @ 1,380 rpm 4.0 5130 cm ³
Hydraulic System	
Pump type Pump capacity Output at the auxiliary line Relief valve pressure setting Control valve (boom and turret)	Load Sensing pump 160.00 L/min 65.00 L/min 350.00 bar Electro-proportional with flow sharing
Drive System	
Transmission Main drive	Hydrostatic with electronic regulation / 4 wheel drive Electronically controlled variable displacement pump. Variable displacement motor. 2-speed gear box
Traction	
Standard tyres Max. speed at Low range (turtle) Max. speed at High range (rabbit) Gradeability	445/65 R22,5 11.0 km/h 40.0 km/h 61.70 %



Telescopics Specifications

Axle type	Oil-immersed axles with planetary gears
Rear axle	Oscillating and steering with hydraulic locking
Front axle	Oscillating and steering with levelling +/-8°
Service brake Parking brake	Hydraulically operated wet multi-disk brakes on each axle Hydraulic with negative action
Emergency brake	Passive brake with automatic actuation
Steering	
Steering modes	3 steering modes with semi-automatic wheel realignment. 2 wheel steering / 4 wheel steering / Crab-steer
External turning radius (with forks)	7000.0 mm
Fluid Capacities	
Fuel tank	270.00 L
Adblue	40.00 L
Hydraulic reservoir Engine oil	240.00 L 16.00 L
Cooling system	40.00 L
Environmental	
Level of acoustic power (LWA)	108 dB(A)
Standards	
Standard compliance	2006/42/EC: EU Machinery Directive 2016/1628: EU
	Regulation on the emissions of stage V engines EN
	1459-X: Relating to standards on the safety requirements for variable reach machines EN 280/EN 280-1/EN 280-2:
	standards relating to mobile elevating work platforms (if
	available) ROPS/level 2 FOPS: relating to the standards for protective structures
Standard Features	

Standard Features

- Frame and Telescopic boom:
 - Quick fit carriage with manual attachment lock
 - Pallet Fork Frame Floating, 1,3m wide, Forks included
 - $\circ\;$ Auxiliary hydraulic line on boom head and return line to hydraulic tank
 - Automatic RFID tools recognition system
 - Man platform ready and electric emercency pump
 - Winch ready
 - · Heavy duty axles with epicyclic reduction gears, oil immerse brakes
 - Rear axles oscillating and steering with hydraulic locking
 - Towing hook
 - Frame leveling +/-8°
 - Complete road lights (front & rear)
 - Right and left side mirrors



Telescopics Specifications

- · Cabin and main functions:
 - Cabin with full glass window door
 - Full tinted glass
 - Pressurized Cab, 100% air filtration
 - ROPS/FOPS operator cabin
 - Automatic parking brake
 - Roof window wiper
 - Front wipers with washer
 - Rotating beacon
 - Adjustable steering column
 - Heating, demisting and ventilation
 - Air conditioning (HVAC)
 - Back-up alarm
 - Bluetooth radio, microphone & loudspeakers
 - Mechanical Suspension Seat
 - 10" touch screen
 - Jog shuttle
 - · Two multifunctional joysticks with proportional controls and forward/reverse drive
 - · Load moment control system with dynamic load chart on touchscreen display
 - Auto idle
 - Autoleveling system on stabilisers
 - · 3 steering modes (2WS /4WS / CRAB) with semi-automatic wheel realignment
 - · Rear axle lock indicator
 - Front and rear wheels alignment indicator
 - 24V Electric socket
 - CAN Bus technology with auto-diagnostic system
- Drive/Engine/Hydraulic:
 - Electro proportional main valve with flow sharing
 - High precision slewing drive
 - Hydrostatic transmission with electronically controlled variable displacement pump Variable displacement motor 2-speed gear box (turtle/rabbit)
 - 40 km/h max drive speed
 - Standard tyres set of 4 x 445/65 R22,5"
 - Turbo-charged engine Volvo TAD 582 VE Stage V 218hp / 925Nm
 - Battery Disconnection (inside engine compartment)

 - 2 year warranty or 2000 hours (refer to the Bobcat standard warranty policy for terms and conditions)
 - Telemetry system