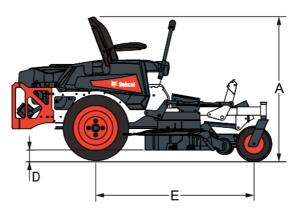
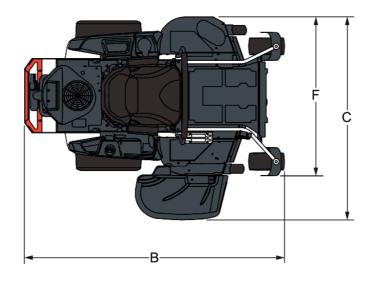


Mowers Specifications

ZT2000 – 48"

Dimensions





- (A) Height
- (B) Overall Length
- (C) Overall Width (Chute Up)
- (C) Overall Width (Chute Down)
- (D) Cutting Height
- (E) Wheelbase
- (F) Cutting Width
- (G) Blade Length

814.0 mm 1930.0 mm 1241.0 mm 1591.0 mm 38 - 124 mm 1220.0 mm 1220.0 mm 413.0 mm



Mowers Specifications

ZT2000 – 48"

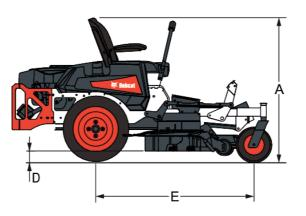
Engine	
Model	Kaw FR651V
Engine power	16.0 kW
Displacement	726 cm³
Fuel Capacity	14.00 L
Air Filter	Single Stage
Electrical	
Charging System	15 A
Clutch	142 N
Deck	
Mower Deck	TufDeck Cutting System
Width	1219.0 mm
Adjustable Anti-Scalp Rollers	3.0
Cutting Height	38.0-114.0 mm
Blade Tip Speed	74.7 fpm @ 3500 Engine rpm
Discharge Chute	Flexible Molded Polymer
Frame	
Front and Rear	1.5- x 2.5-inch Steel Tubing; Welded Steel Reinforced
Machine Length	Frame
Machine Weight	1930.0 mm
Transmission	350 kg
Type	HG ZT-2800 Hydrostatic Transaxles
Pump Displacement	10 cm³
Oil Capacity	3.80 L
Forward Speed	11.0 km/h
Reverse Speed	4.8 km/h
Wheels	
Drive Wheel Size	20 x 10-10
Front Caster Wheel Size	11 x 6-5
Caster Arm Attachment	Welded to Frame
Seat	
Description	High Back, Spring Suspension Seat
Fore-Aft Adjustment	Seat Slide Lever




Mowers Specifications

ZT2000 – 52"

Dimensions





- (A) Height
- (B) Overall Length
- (C) Overall Width (Chute Up)
- (C) Overall Width (Chute Down)
- (D) Cutting Height
- (E) Wheelbase
- (F) Cutting Width
- (G) Blade Length

814.0 mm 1930.0 mm 1381.0 mm 1731.0 mm 38 - 124 mm 1220.0 mm 1321.0 mm 457.0 mm



Mowers Specifications

ZT2000 – 52"

Engine	
Model	Kaw FR651V
Engine power	16.0 kW
Displacement	726 cm³
Fuel Capacity	14.00 L
Air Filter	Single Stage
Electrical	
Charging System	15 A
Clutch	142 N
Deck	
Mower Deck	TufDeck Cutting System
Width	1320.0 mm
Adjustable Anti-Scalp Rollers	3.0
Cutting Height	38.0-124.0 mm
Blade Tip Speed	82.8 mps @ 3500 Engine rpm
Discharge Chute	Flexible Molded Polymer
Frame	
Front and Rear	1.5- x 2.5-inch Steel Tubing; Welded Steel Reinforced
Machine Length	Frame
Machine Weight	1930.0 mm
Transmission	357 kg
Type	HG ZT-2800 Hydrostatic Transaxles
Pump Displacement	10 cm³
Oil Capacity	4.00 L
Forward Speed	11.0 km/h
Reverse Speed	4.8 km/h
Wheels	
Drive Wheel Size	20 x 10-10
Front Caster Wheel Size	11 x 6-5
Caster Arm Attachment	Welded to Frame
Seat	
Description	High Back, Spring Suspension Seat
Fore-Aft Adjustment	Seat Slide Lever